Sunday Races

Willow Springs Int'l Raceway 2.500 miles

American Twins, Vintage - Heavy, Power Twins - Heavy

4/14/2024 12:00

Race (6 Laps) started at 12:03:04

Pos	No.	Name	Laps	Best Tm	Gap	Total Tm	Diff	Model/Engine
AMERICAN TW	INS							
1	199	Danny Spina	6	1:33.346		9:35.017		Harley-Davidson Road Glide
2	108	Gilbert Conde	6	1:34.426	3.253	9:38.270	3.253	Indian FTR12000
3	187	Eric Reyes	6	1:38.918	31.768	10:10.038	35.021	Harley-Davidson RoadGlide
4	157	Carbon Merrill	6	1:43.761	27.003	10:37.041	1:02.024	Harley-Davidson Road King
POWER TWINS	- HEAVY	,						
1	21	Pat Wilkening	6	1:49.141		11:07.328		Ducati 900ss
Not classified								
DNS	19	Brian Herzfeldt					DNS	Aprilia Mille
VINTAGE - HEA	ΝΥ							
1	13	Jason Lindquist	6	1:43.195		10:36.588		BSA Rocket III
Not classified								
DNS	16	Calvin Rothe					DNS	Triumph Triple

Margin of Victory	Avg. Speed	Best Lap Tm	Best Speed	Best Lap by	
3.253	93.910	1:33.346	96.415	199 - Danny Spina	
Mary Mork, Chief of Timing 8	& Scoring				Orbits

Brady Walker, Race Director

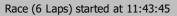
www.mylaps.com

Sunday Races

Willow Springs Int'l Raceway 2.500 miles

Classic 80s - Heavy, Power Twins - Middle, Super Classic - Light

4/14/2024 11:40



	Name	Laps	Best Tm	Gap	Total Tm	Diff	Model/Engine
HEAVY							
13z	Mitsuhiro Kiyonaga	6	1:40.039		10:31.824		Kawasaki Kz1000
99X	Peter Hokenstad	6	1:46.949	27.676	10:59.500	27.676	Kawasaki KZ 1000 J
S - MIDDL	E						
50	Ed Sorbo	6	1:38.508		10:29.569		Suzuki SV650
176	Jay Stock	6	1:46.589	30.038	10:59.607	30.038	Yamaha R7
773	Kenneth Kietzer	6	1:57.957	1:01.438	12:01.045	1:31.476	Honda Hawk NT 650
28	Demond Wilson					DNS	Ducati 848
C - LIGHT							
13J	Jason Lindquist	6	1:54.683		11:39.230		Yamaha TZ-125
512	BJ Bohrer					DNS	Honda RS125
	99X 5 - MIDDL 50 176 773 28 C - LIGHT 133	13z Mitsuhiro Kiyonaga 99X Peter Hokenstad 5 - MIDDLE 50 Ed Sorbo 176 Jay Stock 773 Kenneth Kietzer 28 Demond Wilson C - LIGHT 133 Jason Lindquist	13z Mitsuhiro Kiyonaga 6 99X Peter Hokenstad 6 S - MIDDLE 50 Ed Sorbo 6 176 Jay Stock 6 773 Kenneth Kietzer 6 28 Demond Wilson C - LIGHT 133 Jason Lindquist 6	13z Mitsuhiro Kiyonaga 6 1:40.039 99X Peter Hokenstad 6 1:46.949 5 - MIDDLE 50 Ed Sorbo 6 1:38.508 176 Jay Stock 6 1:46.589 773 Kenneth Kietzer 6 1:57.957 28 Demond Wilson C - LIGHT 133 Jason Lindquist 6 1:54.683	13z Mitsuhiro Kiyonaga 6 1:40.039 99X Peter Hokenstad 6 1:46.949 27.676 5 - MIDDLE 50 Ed Sorbo 6 1:38.508 176 Jay Stock 6 1:46.589 30.038 773 Kenneth Kietzer 6 1:57.957 1:01.438 28 Demond Wilson C - LIGHT 133 Jason Lindquist 6 1:54.683	13z Mitsuhiro Kiyonaga 6 1:40.039 10:31.824 99X Peter Hokenstad 6 1:46.949 27.676 10:59.500 S - MIDDLE 50 Ed Sorbo 6 1:38.508 10:29.569 176 Jay Stock 6 1:46.589 30.038 10:59.607 773 Kenneth Kietzer 6 1:57.957 1:01.438 12:01.045 28 Demond Wilson C - LIGHT 133 Jason Lindquist 6 1:54.683 11:39.230	13z Mitsuhiro Kiyonaga 6 1:40.039 10:31.824 99X Peter Hokenstad 6 1:46.949 27.676 10:59.500 27.676 S - MIDDLE 50 Ed Sorbo 6 1:38.508 10:29.569 176 Jay Stock 6 1:46.589 30.038 10:59.607 30.038 773 Kenneth Kietzer 6 1:57.957 1:01.438 12:01.045 1:31.476 28 Demond Wilson DNS C - LIGHT 133 Jason Lindquist 6 1:54.683 11:39.230

Margin of Victory	Avg. Speed	Best Lap Tm	Best Speed	Best Lap by
2.255	85.773	1:38.508	91.363	50 - Ed Sorbo
Mary Mork, Chief of Timing 8	& Scoring			Orbits

Brady Walker, Race Director

www.mylaps.com

Licensed to: Mork Consulting Services

Printed: 4/18/2024 4:31:53 PM

Sunday Races

Willow Springs Int'l Raceway 2.500 miles

Ironman - Ultralight, Light, Middle, Heavy

4/14/2024 10:00

Race started at 9:51:49

Pos	No.	Name	Laps	Best Tm	Gap	Total Tm	Diff	Model/Engine
IRONMAN -	HEAVY							
1	310X	James John	21	1:29.647		32:00.476		Kawasaki ZX-10R
2	50	Sorbo Ed	20	1:34.769	1 Lap	32:05.972	1 Lap	Suzuki SV650
3	222	Barker Jim	20	1:35.590	1:03.911	33:09.883	1 Lap	Triumph Daytona
4	13z	Kiyonaga Mitsuhiro	19	1:41.586	1 Lap	33:10.502	2 Laps	Kawasaki Kz1000
5	31	Thompson Gary	17	1:51.398	2 Laps	33:18.349	4 Laps	Harley-Davidson Dyna
Not classifie	d							
DNF	21	Wilkening Pat	15	1:46.920		27:12.502	DNF	Ducati 900ss
DNF	964	Edwards Andy	5	1:34.791		8:12.014	DNF	Aprilia RSV4
DNS	885	Kasparian Ted					DNS	Suzuki GSXR 750
IRONMAN -	LIGHT 925	Kress Kerri	18	1:48.221		33:44.629		Honda NSF250
1	925	Kress Kerri	18	1:48.221		33:44.629		Honda NSF250
1	925	Kress Kerri Wilson Demond	18	1:48.221		33:44.629		Honda NSF250 Ducati 848
1 IRONMAN -	925 MIDDLE				0.035		0.035	
1 IRONMAN - 1	925 MIDDLE 28	Wilson Demond	20	1:33.216	0.035 1:03.717	32:00.547	0.035 1:03.752	Ducati 848
1 IRONMAN - 1 2	925 MIDDLE 28 54	Wilson Demond Hearn Edward	20 20	1:33.216 1:32.909		32:00.547 32:00.582		Ducati 848 Yamaha R6
1 IRONMAN - 1 2 3	925 MIDDLE 28 54 731	Wilson Demond Hearn Edward Hernandez Manuel	20 20 20	1:33.216 1:32.909 1:35.924	1:03.717	32:00.547 32:00.582 33:04.299	1:03.752	Ducati 848 Yamaha R6 Ducati Panigale V2
1 IRONMAN - 1 2 3 4	925 MIDDLE 28 54 731 246	Wilson Demond Hearn Edward Hernandez Manuel Stuart Dexter	20 20 20 19	1:33.216 1:32.909 1:35.924 1:36.236	1:03.717 1 Lap	32:00.547 32:00.582 33:04.299 32:15.231	1:03.752 1 Lap	Ducati 848 Yamaha R6 Ducati Panigale V2 Aprilia RSV4
1 IRONMAN - 1 2 3 4 5	925 MIDDLE 28 54 731 246 77 315	Wilson Demond Hearn Edward Hernandez Manuel Stuart Dexter Reeves Jason	20 20 20 19	1:33.216 1:32.909 1:35.924 1:36.236 1:41.089	1:03.717 1 Lap 47.032	32:00.547 32:00.582 33:04.299 32:15.231 33:02.263	1:03.752 1 Lap 1 Lap	Ducati 848 Yamaha R6 Ducati Panigale V2 Aprilia RSV4 Honda VMF 400 NC30

Margin of Victory	Avg. Speed	Best Lap Tm	Best Speed	Best Lap by	
1 Lap	98.413	1:29.647	100.394	310X - James John	
Mary Mork, Chief of T	iming & Scoring				Orbits

Brady Walker, Race Director


www.mylaps.com

Sorted on Laps Willow Springs GP

Sunday Races

Willow Springs Int'l Raceway 2.500 miles

Modern Standard Middle, Modern Superbike Light, Middle, Super Singles Middle



Race (6 Laps) started at 11:26:58

	NO.	Name	Laps	Best Tm	Gap	Total Tm	Diff	Model/Engine
Not classified		510 I					5410	0 1:0/650
DNS	50	Ed Sorbo					DNS	Suzuki SV650
MODERN SUPE	RBIKE - I	LIGHT						
1	70	Jay Larossa	5	1:57.143		10:06.131		KTM 390 Duke
Not classified								
DNS	512	BJ Bohrer					DNS	Honda CBR250RR
Modern Supe	RBIKE - I	MIDDLE						
1	102	Wayne Gann	6					Suzuki gsx1000
2	54	Edward Hearn	6	1:40.262		10:25.474		Yamaha R6
3	315	Jimmyjam Salters	6	1:40.740	0.835	10:26.309	0.835	Kawasaki ZX6r
4	731	Manuel Hernandez	6	1:39.950	5.934	10:32.243	6.769	Ducati Panigale V2
5	86	Virgile Bage	6	1:45.823	33.746	11:05.989	40.515	Yamaha R6
Not classified								
DNF	246	Dexter Stuart	1	1:50.182		1:52.546	DNF	Aprilia RSV4
DNF	12e	David Ehrhart	1	2:05.839		2:07.416	DNF	Triumph 675 moto2
DNF	28	Demond Wilson				3.011	DNF	Ducati 848
DNF	112	Jeff Solberg					DNF	Yamaha R6
DNS	88	Paul Gaskin					DNS	blue yellow
Not classified								
DNS	R69	Brady Walker					DNS	Yamaha SR500

Margin of Victory	Avg. Speed	Best Lap Tm	Best Speed	Best Lap by	_
	-	1:39.950	90.045	731 - Manuel Hernandez	
Mary Mork, Chief of Timing	& Scoring				Orbits

Brady Walker, Race Director

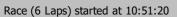
www.mylaps.com

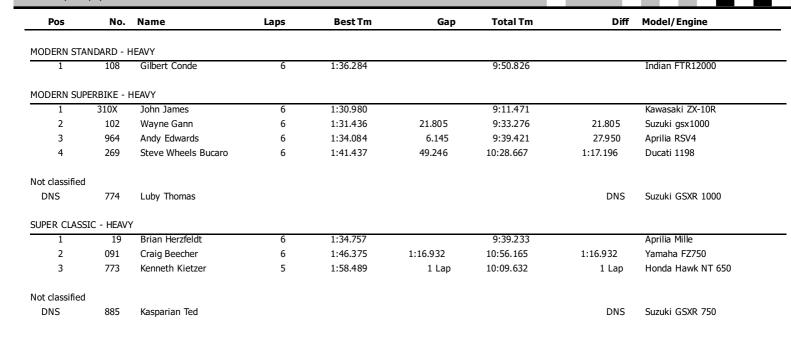
Sunday Races

Willow Springs Int'l Raceway 2.500 miles

Modern Superbike Heavy, Super Classic Heavy, Modern Standard Heavy

4/14/2024 10:40





Margin of Victory	Avg. Speed	Best Lap Tm	Best Speed	Best Lap by	
21.805	97.920	1:30.980	98.923	310X - John James	
Mary Mork, Chief of Timing 8	k Scoring			(Orbits

Brady Walker, Race Director

www.mylaps.com

Willow Springs GP

Sunday Races

Sidecars

Race (6 Laps) started at 10:31:45

Sorted on Laps

Willow Springs Int'l Raceway 2.500 miles

4/14/2024 10:20

Pos	No.	Name	Laps	Best Tm	Gap	Total Tm	Diff	Model/Engine
SIDECARS								
1	100	Kevin Kautzky	6	1:40.942		10:45.757		White
2	61s	Wade Boyd	6	1:46.831	26.110	11:11.867	26.110	Kawasaki KZ1000
3	18	Steven Stull	6	1:52.629	37.562	11:49.429	1:03.672	Suzuki Sidecar
4	84	William Becker	6	1:59.441	31.372	12:20.801	1:35.044	Suzuki SC3 Becker Sidecar
5	104	Hannes Ots	5					Brammo

Margin of Victory	Avg. Speed	Best Lap Tm	Best Speed	Best Lap by	
26.110	83.623	1:40.942	89.160	100 - Kevin Kautzky	
Mary Mork, Chief of Tim	ning & Scoring				Orbits

Brady Walker, Race Director

www.mylaps.com


Licensed to: Mork Consulting Services

Printed: 4/18/2024 4:30:19 PM

Sorted on Laps Willow Springs GP

Sunday Races

Willow Springs Int'l Raceway 2.500 miles



Pos	No.	Name	Laps	Best Tm	Gap	Total Tm	Diff	Model/Engine
CLASSIC 80s -	LIGHT							
1	95	Tom Ferguson	5					Honda Ascot
Not classified								
DNS	R69	Brady Walker					DNS	Yamaha SR500
SUPER CLASSIO	C - MIDD	LE						
1	9	Jim Barker	6	1:45.596		10:46.926		MZ Skorpion
Not classified								
DNS	77	Jason Reeves					DNS	Honda VMF 400 NC30
DNS	88	Paul Gaskin					DNS	blue yellow
SUPER SINGLES	S - LIGHT	г						
1	70	Jay Larossa	6	1:52.045		11:23.385		KTM 390 Duke
2	925	Kerri Kress	6	1:55.624	28.468	11:51.853	28.468	Honda NSF250
Not classified								
DNS	512	BJ Bohrer					DNS	Honda RS125
VINTAGE - LIG	HT							
1	108	Paul Piskor	5	2:15.425		11:31.886		Bridgestone SR175
Not classified								
DNS	410	Jack Walton					DNS	Honda CB160
VINTAGE - MID	DLE							
1	110	Caroline Patterson	6	2:05.315		12:44.836		Honda CL350
2	513	Eric Johnston	5	2:13.888	1 Lap	11:29.895	1 Lap	Honda CB 350
Not classified								
DNS	76U	Luke Sayer					DNS	Honda SL350

Margin of Victory	Avg. Speed	Best Lap Tm	Best Speed	Best Lap by	
36.459	83.472	1:45.596	85.231	9 - Jim Barker	
Mary Mork, Chief of T	Orbits				

Brady Walker, Race Director

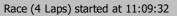
www.mylaps.com

Sunday Races

Willow Springs Int'l Raceway 2.500 miles

Vintage Lemans - Light, Vintage Lemans - Middle

4/14/2024 11:00



Pos	No.	Name	Laps	Best Tm	Gap	Total Tm	Diff	Model/Engine
NTAGE LEI	MANS - LIG	нт						
1	108	Paul Piskor	4	2:14.702		9:25.495		Bridgestone SR175
2	410	Jack Walton	4	2:23.756	31.630	9:57.125	31.630	Honda CB160
ITACE I E	MANC MIC	NDI E						
NTAGE LEI	MANS - MID		4	1:57.666		9:25.306		Yamaha TZ-125
NTAGE LEI 1 2	MANS - MIC 13 110	DDLE Jason Lindquist Caroline Patterson	4 4	1:57.666 2:05.688	28.536	9:25.306 9:53.842	28.536	Yamaha TZ-125 Honda CL350
1	13	Jason Lindquist	4 4 4		28.536 58.153		28.536 1:26.689	

Margin of Victory	Avg. Speed	Best Lap Tm	Best Speed	Best Lap by	
0.189	63.682	1:57.666	76.488	13 - Jason Lindquist	_
Mary Mork, Chief of Tin	nina & Scorina				Orbits

Brady Walker, Race Director

www.mylaps.com